1500AJP





Performance

Platform Height	150 ft	45.72 m
Horizontal Outreach	75 ft	22.86 m
Up and Over Height	60 ft	18.29 m
Swing	360° Continuous	
Platform Capacity-Restricted	1,000 lb	454 kg
Platform Capacity-Unrestricted	600 lb	272 kg
Platform Rotator	180° Hydraulic	
Jib Length	8 ft	2.4 m
Jib Range of Articulation	130° (+75, -55)	
Jib Horizontal Rotation	125° (55 right, 70 left)	
Weight ¹	57,400 lb	26,039 kg
Max. Ground Bearing Pressure	120 psi	83.7 kg/cm ²
Drive Speed	2.8 mph	4.5 km/h
Gradeability	40%	
Turning Radius (Inside)		
Axles Retracted	23 ft 4 in.	7.12 m
Axles Extended	7 ft 6 in.	2.3 m
Turning Radius (Outside)	24 (1.2.1	0.50
Axles Retracted Axles Extended	31 ft 3 in. 21 ft 8 in.	9.52 m 6.6 m
	2111 8 111.	0.0 111
Tailswing Tower up	0	
Tower down	8 ft 2 in.	2.49 m

Standard Specifications

Power Source

Diesel Engine Deutz TCD 3.6L Tier IV F Fuel Tank Capacity	99.8 hp 45 gal	74.4 kW 170 L	
Hydraulic System			
Hydraulic Tank Capacity	93 gal	352 L	
Tires			

• Standard 445/50D710 24 ply Foam-Filled

Standard Features

- Articulating Jib
- Dual Rated Capacities (600/1,000 lb)
- Drive-Out Extendable Axles
- 180° Hydraulic Platform Rotator
- AC Receptacle in Platform
- Tilt Light and Alarm
- Swing-Out Engine Tray
- 12V-DC Auxiliary Power
- Hourmeter
- Control ADE® System
- Hydrostatic Drive
- Proportional Controls
- SkyGuard SkyLine™

- · Dual USB Power Outlet
- · Gull-Wing Steel Hoods
- 445/50D710 Foam-Filled Rim Protector Lug Tread Tires
- Platform Console Machine Status Light Panel²
- · Lifting/Tie Down Lugs
- · Engine Distress Warning/Shutdown— Selectable via JLG Analyzer
- All Motion Alarm
- LCD Panel at Operator's Platform Contol Console
- Quick Stik®
- Load Sensing System (LSS)



Accessories & Options

- 36 x 72 in. (.91 x 1.83 m) Platform
- Inward Self-Closing Swing Gate
- Mesh to Top Rail-Bolt-on Aluminum 6 ft7
- Mesh to Top Rail-Bolt-on Aluminum 8 ft7
- Light Package³
- · Soft Touch System
- Cold Weather Start Kit⁴
- Hostile Environment Kit⁵
- · Flashing Amber Beacon
- Cold Package Plus⁶

- Fall Arrest Platform
- Tool Tray
- Special Hydraulic Oils
- · Accessory Packages:
- SkyWelder®
- SkyGlazier® - SkyCutter®
- Pipe Rack
- SkyPower® Package 7500 Watt Generator Power Cable to Platform
- 1. Certain options or country standards increase weight.
- 2. Provides indicator lights at platform control console for system distress, fuel level, low fuel, 5 degree tilt light and foot switch status.
- 3. Includes platform mounted worklights and drive/backup lights.
- 4. Includes engine block heater, battery heater and oil tank heater.
- 5. Includes console cover, boom wipers and cylinder bellows.
- 6. Includes extreme cold engine oil, fuel conditioner, engine block heater, battery blanket, glow plugs, hydraulic tank heater, oversized footswitch and arctic hydraulic oil priced separately.
- 7. Not available in all markets.

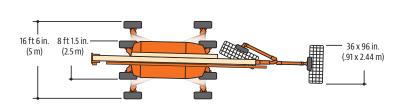


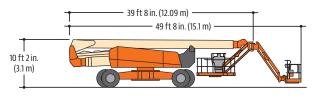
1500AJP ULTRA SERIES BOOM LIFT



Dimensions

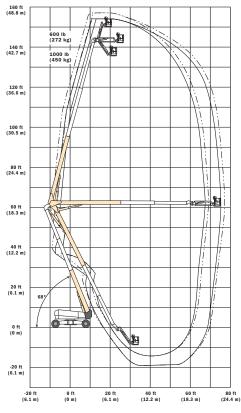
All dimensions are approximate.





Reach Diagram

1500AJP





StevensonCrane.com 630-972-9199

The JLG "1 & 5" Warranty

JLG Industries, Inc. backs its products with its exclusive "1 & 5" Warranty. We provide coverage for one (1) full year and cover all specified major structural components for five (5) years. Due to continuous product improvements, we reserve the right to make specification and/or equipment changes without prior notification. This machine meets or exceeds applicable ANSI and CSA requirements based on machine configuration as originally manufactured for intended applications. Please reference the serial number plate on the machine for additional information.

Part No.: 3131031 R051903 Printed in USA JLG Industries, Inc.

1 JLG Drive McConnellsburg, PA 17233-9533 Telephone 717-485-5161 Toll-free in US 877-JLG-LIFT Fax 717-485-6417

www.jlg.com

An Oshkosh Corporation Company